BOSTON COLLEGE

FALL 2021 ENROLLMENT & DEGREE HIGHLIGHTS

9,835

Undergraduate Students in 5 Schools

15,409

Total Students Enrolled

14,180Full-Time Equivalent

5,574

Graduate Students in 8 Schools

Morrissey College of Arts and Sciences



Carroll School of Management

2,305

Lynch School of Education and Human Development

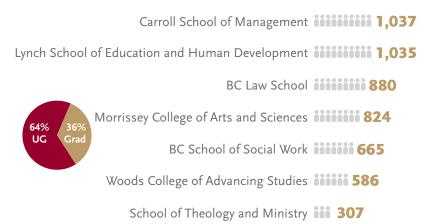
598

William F. Connell School of Nursing

420

Woods College of Advancing Studies

303



William F. Connell School of Nursing iii 297

Note: Graduate students enrolled in multiple schools are included in the enrollment counts of each of the schools in which they are enrolled. Total Graduate enrollment is a headcount of individual graduate students; because students enrolled in multiple graduate schools are counted only once in the total, the total number may be less than the sum of the schools' enrollment.

DEGREES AWARDED AUGUST 2020 - MAY 2021

2,453Total Undergraduate Degrees

4,267Total Degrees Awarded

1,814Total Graduate Degrees

Tarroll 578 24%

Lynch 149 6%

Connell 104 4%

Woods 67 3%

T,374

Bachelor of Arts

1,079

Bachelor of Science

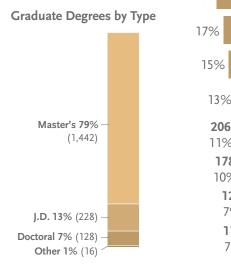
Undergraduate Morrissey Degrees
by Major Area

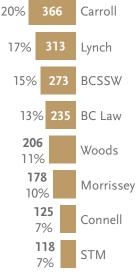
STEM

Arts & Social Sciences
Social Sciences
50%

24%

21%





UNDERGRADUATE DAY STUDENTS

FALL 2021

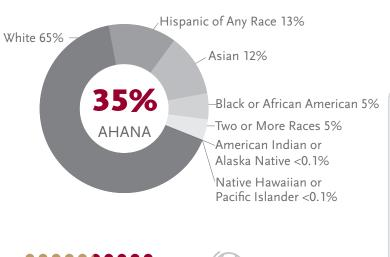
US Race/Ethnicity

Female 53%

419 Nursing

383 Neuroscience

Applied Psychology & **414** Human Development

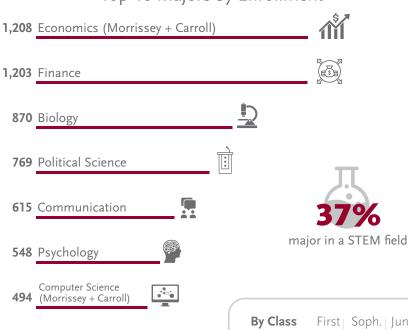


Total Undergraduate Day Students

US States & Regions				
Top 5 Feeder States	By US Region			
Massachusetts 2,295	Northeast 67%			
New York 1,295	South 14%			
New Jersey 875	West 11%			
California 664	Midwest 9%			
Connecticut 606				

Top 10 Majors by Enrollment

International Students



Top 10 Minors by Enrollment

•	*	•
Finance 491		Finance
Leadership267		Management & Leadership
Marketing 241	2	Marketing
Philosophy <u>152</u>	152	Philosophy
History <u>144</u>	144	History
cial Impact <u>128</u>	128	Managing for Social Impact
Humanities <u>119</u>	119	Medical Humanities
ter Science 118	118	Computer Science
blic Health 108	108	Global Public Health
nal Studies <u>94</u>	94	International Studies

By Class	First	Soph.	Junior	Senior	Total	
Morrissey	1,752	1,550	1,424	1,483	6,209	
Carroll	596	599	556	554	2,305	
Lynch	137	131	162	168	598	
Connell	99	99	116	106	420	
Total	2,584	2,379	2,258	2,311	9,532	

